Riverside County



Riverside County Workforce Development Full Board Meeting Agenda

Wednesday, August 10, 2022 11:30 a.m. – 1:00 p.m.

The Board Meeting will be accessible to the public online by video conference and telephone access using the information listed below.

Zoom Online Video/Audio Conference Meeting ID: 886 8333 3169 Passcode: 92507 Online: https://us06web.zoom.us/j/88683333169?pwd=U315WUVhZFFtbU50am9ZcGZUSnh5Zz09 Phone: (888) 788-0099 or (877) 853-5247 One tap mobile: +16694449171,,88683333169# US Find your local number: https://us06web.zoom.us/u/keBWV5Ilex

Participants should be advised that by engaging in meeting telephonically or electronically they acknowledge that input may be recorded, such recording is subject to inspection pursuant to the California Public Records Act.

MEETING WILL BE CONDUCTED PURSUANT TO THE PROVISIONS OF THE GOVERNOR'S EXECUTIVE ORDER <u>N-29-20</u> DATED MARCH 17, 2020, WHICH SUSPENDS CERTAIN REQUIREMENTS OF THE RALPH M. BROWN ACT.

The Riverside County Workforce Development Board (Board) is holding Board of Directors meetings to conduct essential business. Members of the public may view and participate electronically or telephonically, not in person, consistent with directives from the Riverside County Public Health Officer, the California Department of Public Health, and the California Governor's Executive Order <u>N-33-20</u>.

Public Participation Members of the public may address the Board on any item on the agenda and on any matter that is within the Board's jurisdiction. To address the Board regarding an item that is on the agenda, please submit an e-mail entitled "Public Comment" directly to the Board Coordinator, Jasmine Guerrero, via email at jguerrer@rivco.org or by calling (951) 955-9068. Requests must be submitted to the Board Coordinator prior to the time the item is called for consideration or prior to the Public Comment section of the agenda. Please specify if comment is related to an Action Item or if it is General Public Comment. *If you cannot or choose not to attend when the meeting occurs but wish to make a comment, please submit your comments by 8:00 a.m. on the day of the Board meeting.* Comments will be presented by the Board Coordinator. They will be announced at the appropriate time and will be added to the record. Comments will be read after Action Items are discussed or during Public Comment period.

Patrick Ellis WDB Chairperson Carrie Harmon WDB Executive Director



Jamil Dada WDB Vice Chairperson Leslie Trainor WDB Deputy Director

Riverside County Workforce Development Full Board Meeting Agenda

Wednesday, August 10, 2022 11:30 a.m. - 1:00 p.m.

I.	WELCOME A. Introductions	Patrick Ellis All
II.	PRESENTATION A. Workforce Data & Child Care Challenges	Elena Montoya
III.	CONSENT CALENDAR 1.1 Approve the Minutes from February 9, 2022 1.2 Approve Resolution Authorizing Remote Teleconference Meetings	Patrick Ellis
IV	REPORTS A. Chairperson's Report B. Federal/State Legislative Updates	Patrick Ellis Jamil Dada
V.	DISCUSSION ITEMSA. Childcare ChallengesB. Update on Request for Proposal for Adult ServicesC. Member Initiatives	All Carrie Harmon/Leslie Trainor All
VI	PUBLIC COMMENT	

Participants should be advised that by engaging in meeting telephonically or electronically they acknowledge that input may be recorded, such recording is subject to inspection pursuant to the California Public Records Act.

CONFLICT OF INTEREST ADVISEMENT Board members please be advised: If an Agenda item relates to the provision of services by you, your immediate family, the entity you represent, or any person who has made \$250.00 in campaign contributions to you during the last twelve months, or if approval or disapproval of an Agenda item would have a foreseeable material effect on an economic interest of you, your immediate family, or the entity you represent, then please follow these procedures: "When the Agenda item is first introduced, please immediately announce that you are recusing yourself from participating in the agenda item and then refrain from discussing, voting on, or otherwise influencing the Board's consideration of the Agenda item."

ACCESSIBILITY The Workforce Innovation Opportunity Act (WIOA) Title I financially assisted program or activity is an equal opportunity employer and program. Auxiliary aids and services are available upon request to individuals with disabilities. There are two ways of requesting reasonable accommodations. 1. For ADA Coordinator, please call (951) 955-3100, (951) 955-3744 TTY, CA Relay 711, or e-mail <u>ADACoordinator@rivco.org</u>. 2. For the Board Coordinator, please call (951) 955-9068 or e-mail jguerrer@rivco.org.

PUBLIC NOTICE While Board Meetings are open to the public, time constraints limit the Board's ability to permit open discussions with members of the audience. Persons requesting to address the Board on matters not on the agenda but within the jurisdiction of the Board should do so under the agenda item Public Comments. Persons requesting to address the Board on an agenda item should register with staff prior to the meeting via e-mail to jguerrer@rivco.org or phone (951) 955-9068. The Chair will impose a 3-minute time limit on all speakers addressing the Board.

NON-EXEMPT MATERIALS Non-exempt materials related to an item on this agenda submitted to the Workforce Development Board after distribution of the agenda packet are available for public inspection on the Riverside County Economic Development Agency Workforce Division's website at <u>www.rivcoworkforce.com</u>.

POSTED MATERIALS In accordance with the Ralph M. Brown Act, this meeting agenda is posted at least 72 hours prior to the regularly scheduled meeting on the Riverside County Workforce Development Board website (<u>www.rivcoworkforce.com/WDB</u>). The agenda, supporting documents, and all writing received by the Board are public records and can be viewed online, but may not include all available or the most current documentation. All documentation along with the most updated versions can be requested via e-mail to <u>RivCoWDB@rivco.org</u>, by calling (951) 955-9068 or (951) 955-3100.

Carrie Harmon WDB Executive Director



Jamil Dada WDB Vice Chairperson

Leslie Trainor WDB Deputy Director

Infinite Opportunity, Lasting Prosperity

Workforce Development Board: MINUTES February 9, 2022

Chair Patrick called the meeting to order at 11:37 a.m.

Members in Attendance

Dr. Angelo Farooq	Dr. Angelo Farooq Barbara Howison		Darlene Wetton	Diane Strand	
Grant Gautsche	Greg Elgan	Jamil Dada	Joshua Naggar	Ken Orr	
Layne Arthur	Lea Petersen	Mary Jo Ramirez	Morris Myers	Patrick Ellis	
Peter Hubbard	Ricardo Cisneros	Suzanne Holland	Dr. Wolde-Ab Isaac		

EDD Staff

Carolyn Reyna	Enjoli Burries	Nicole Roby	Yvette Quevedo	

<u>Guests</u>

Ivan Melchor	Rosibel Ochoa	Bruce Williams	Carlos Vazquez	Adam Martin
Edward Ornelas	Eric Ellis	Jen Walker	Kayla Charters	Keith Gemmell
Kimberly Davidson	Laura Williams	Marisol Lopez	Nick Gomez	Paula Barrera
Rosalinda Rivas	Steve Massa	Tedra Trimm	Teri Hollingsworth	Jon Wilson
Adrinah	Gina Gonzalez	Scott Agajanian		
Terantonians				

<u>Staff</u>

Carolina Garcia	Carrie Harmon	Cheryl Mahayni	Heidi Marshall	Janice Simmons
Jasmine Guerrero	Jason Tang	Leslie Trainor	Stephanie Adams	Sylvia Walker
Tammy Mathis	Karsyn Moore	Adriana Escobedo	Meta Berkabile	

Presentation	: II. Oasis
Discussion	Rosibel Ochoa gave updates on projects and initiatives they are currently working on. OASIS is opportunities to advance sustainability, innovation and social inclusion, and is a public private partnership led by the University of California, Riverside, together with regional partners to promote economic development in the Inland Empire through solutions driven research, innovation, entrepreneurship, workforce development around sustainability, Climate Technology, and social inclusion. Oasis represents a number of elements and programs. Altogether, it will have a synergistic effect that aims at becoming an anchor for diverse stakeholders in our region that will leverage the strengths and connections that you, not only the California Air Resources Board brings to the table that now it's located here in our region, but also the long tradition that we have as a region around agriculture, environment, health, community outreach, and others.

Action Item: III. Approve the December 8, 2021, WDB Minutes

Motion: That the Workforce Development Board (WDB) approve the December 8, 2021 minutes.										
Moved by: Jamil Dada			Second by:		Lea Patterson		Abst	ain:		
Vote	Aye:	4		No:		0		Abstain:	0	
Status	Approved									
Discussion	N/A									

Reports IV.	
	Chair Report
Patrick Ellis	Patrick was introduced to Dr. Georgeann Rice who is working on a national effort for assisting those who are transitioning out of the military as well as the trailing spouses when it comes to getting them engaged in the workforce. He was also introduced to the Deputy Director for the Southern Nevada Workforce Development Board, He is hoping that he might be able to cultivate that relationship For the Workforce, maybe even go out and do some touring, of some of the cool programming and things that they're doing there
	Federal/State Legislative Updates
Jamil Dada	Leslie and Carrie joined in to give updates to the Monday morning group, which consists of civic leaders that lobby and advocate in Sacramento and Washington on behalf of healthcare, transportation, and utility jobs. Rosa DeLauro, chair of the appropriations House Appropriations Committee, and Senator Leahy, the chair of the Senate Appropriations Committee did approve a bipartisan framework for omnibus and testing in America. The build back Better is being Revised due to the original bill not being passed. There will be somewhere between \$20 and \$40 billion in Workforce Funding, and the administration is telling us that they want to use, they're going to put that funding in through the nation's public workforce system, which is the 550 local Workforce Board. Another Bill which is HR 421, The America Competes Act will reauthorize the National Apprenticeship Act, which will allow us to work more with the community colleges and our labor friends.
	EMPLOYER SERVICES
Jason Tang	Testimonial video was shared from Christine from McLane Food Services.
	CAREER SERVICES
Leslie Trainor	Leslie read a testimonial by Conor Gregorio success story after receiving support from the Hemet Workforce Development and his career counselor Leila Galloway. She assisted him through EMT School. After Connor graduated Leila kept in contact with him and sent him notices on positions hiring in his field.
	Youth Services
Carolina Garcia	Testimonial video was shared from Milena Flores, speaking on how the youth center has helped her during the time when Covid occurred.

VI. Public Co	omments:
Discussion	None

Adjourned: 12:48 p.m.

WORKFORCE DEVELOPMENT BOARD



ACTION ITEM # 1.2

SUBMITTAL DATE: August 10, 2022

SUBJECT: Approve the attached Resolution No. 2022-003, A Resolution of the Riverside County Workforce Development Board Authorizing Remote Teleconference Meetings of the Legislative Bodies of the Riverside County Workforce Development Board for the Period August 10, 2022, through September 9, 2022, Pursuant to the Ralph M. Brown Act (Resolution No. 2022-003).

RECOMMENDATION: That the Riverside County Workforce Development Board (WDB) approve, the Resolution No. 2022-003.

BACKGROUND:

The Riverside County Workforce Development Board (WDB) is a private sector led policy and oversight body that supports economic expansion and the development of the regional workforce. The WDB is governed by the Workforce Innovation and Opportunity Act of 2014 (WIOA). Federal funds received under WIOA are allocated to activities that that link resources, people, business, and education, resulting in a competitive workforce. Related programs and services benefit workers and employers in Riverside County.

On March 4, 2020, Governor Newsom declared a state of emergency due to COVID-19. The Governor also issued Executive Orders that suspended certain provisions of the Brown Act. Because the WDB is subject to the Brown Act, WDB meetings were directly impacted.

The Brown Act generally requires that meetings of the WDB and its committees be open and public and that all persons be permitted to attend and participate. The Brown Act allows for meetings via teleconference as long as certain requirements are met. One such requirement is that each teleconference location must be accessible to the public and that members of the public be allowed to address the WDB at each teleconference location.

The Governor's COVID-related Executive Orders temporarily suspended these teleconference requirements, allowing the WDB to hold teleconference meetings without opening all teleconference locations to the public. This arrangement is known as abbreviated teleconferencing procedures.

On September 16, 2021, the Governor signed Assembly Bill 361 (AB 361). Among other things, AB 361 allows the WDB to continue use of abbreviated teleconferencing procedures, subject to certain conditions. One such condition is the existence of a gubernatorial-declared state of emergency. Another condition is that the WDB must formally specify the need to continue use of abbreviated teleconferencing initially and then every 30 days thereafter. The formal specification can be accomplished by adopting a related Resolution.

The attached Resolution No. 2022-003 is based on a template provided by Riverside County Counsel. The Resolution incorporates language and motions required to satisfy AB 361 conditions and allows continued use of abbreviated teleconferencing procedures at meetings of the WDB and its committees. Staff recommends that the WDB approve Resolution No. 2022-003. Once approved, the WDB must then approve related resolutions every 30 days during the state of emergency in order to continue use of abbreviated teleconferencing procedures.

Executive Committee Date:	Board of Supervisors Concurrence
Approval:	Required: No

RESOLUTION NO. 2022-003

A RESOLUTION OF THE RIVERSIDE COUNTY WORKFORCE DEVELOPMENT BOARD AUTHORIZING REMOTE TELECONFERENCE MEETINGS FOR THE PERIOD AUGUST 10, 2022 THROUGH SEPTEMBER 9, 2022 PURSUANT TO THE RALPH M. BROWN ACT

WHEREAS, pursuant to its Bylaws, all meetings of the Riverside County Workforce Development Board and its committees are open and public, as required by the Ralph M. Brown Act (Cal. Gov. Code §§ 54950 – 54963), so that any member of the public may attend, participate, and view such bodies conduct their business; and,

WHEREAS, the Brown Act, Government Code section 54953(e), makes provisions for remote teleconferencing participation in meetings by members of a legislative body, without compliance with the requirements of Government Code section 54953(b)(3), subject to the existence of certain conditions and requirements; and,

WHEREAS, a required condition of Government Code section 54953(e) is that a state of emergency is declared by the Governor pursuant to Government Code section 8625, proclaiming the existence of conditions of disaster or of extreme peril to the safety of persons and property within the state caused by conditions as described in Government Code section 8558(b); and,

WHEREAS, a further required condition of Government Code section 54953(e) is that state or local officials have imposed or recommended measures to promote social distancing, or, the legislative body holds a meeting to determine or has determined by a majority vote that meeting in person would present imminent risks to the health and safety of attendees; and,

WHEREAS, on March 4, 2020, Governor Newsom issued a Proclamation of a State of Emergency declaring a state of emergency exists in California due to the threat of COVID-19, pursuant to the California Emergency Services Act (Government Code section 8625); and,

WHEREAS, on June 11, 2021, Governor Newsom issued Executive Order N-07-21, which formally rescinded the Stay-at-Home Order (Executive Order N-33-20), as well as the framework for a gradual, risk-based reopening of the economy (Executive Order N-60-20, issued on May 4, 2020) but did 1 || not rescind the proclaimed state of emergency; and,

WHEREAS, on June 11, 2021, Governor Newsom also issued Executive Order N-08-21, which set expiration dates for certain paragraphs of the State of Emergency Proclamation dated March 4, 2020, and other Executive Orders but did not rescind the proclaimed state of emergency; and,

WHEREAS, on February 25, 2022, Governor Newsom issued Executive Order N-04-22, which set expiration dates for certain paragraphs of the State of Emergency Proclamation dated March 4, 2020 and other Executive Orders but did not rescind the proclaimed state of emergency; and,

WHEREAS, on June 17, 2022, Governor Newsom issued Executive Order N-11-22, which formally terminated certain provisions related to the Division of Occupational Safety and Health (Cal/OSHA) COVID-19 Emergency Temporary Standards (Executive Order N-04-11, issued February 28, 2022 among other revisions, but did not rescind the proclaimed state of emergency; and,

WHEREAS, as of the date of this Resolution, neither the Governor nor the state Legislature have exercised their respective powers pursuant to Government Code section 8629 to lift the state of emergency either by proclamation or by concurrent resolution the state Legislature; and,

WHEREAS, the California Department of Industrial Relations issued regulations related to COVID-19 Prevention for employees and places of employment. Title 8 of the California Code of Regulations, Section 3205(c)(5)(D), specifically recommends physical (social) distancing as one of the measures to decrease the spread of COVID-19 based on the fact that particles containing the virus can travel more than six feet, especially indoors; and,

WHEREAS, the Riverside County Workforce Development Board finds that state or local officials have imposed or recommended measures to promote social distancing, based on the California Department of Industrial Relations' issuance of regulations related to COVID-19 Prevention through Title 8 of the California Code of Regulations, Section 3205(c)(5)(D); and,

WHEREAS, as a consequence, the Riverside County Workforce Development Board does hereby find that it, and its committees, shall conduct their meetings by teleconferencing without compliance with Government Code section 54953 (b)(3), pursuant to Section 54953(e), and that such bodies shall comply with the requirements to provide the public with access to the meetings as prescribed by Government Code section 54953(e)(2).

Page 2 of 3

NOW, THEREFORE, BE IT RESOLVED, FOUND AND ORDERED by the Riverside County Workforce Development Board, in regular session assembled on August 10, 2022, does hereby resolve as follows:

 Section 1.
 Recitals.
 All of the above recitals are true and correct and are incorporated into this

 Resolution by this reference.
 Resolution by this reference.

<u>Section 2</u>. <u>State or Local Officials Have Imposed or Recommended Measures to Promote Social</u> <u>Distancing</u>. The Riverside County Workforce Development Board hereby proclaims that state officials have imposed or recommended measures to promote social (physical) distancing based on the California Department of Industrial Relations' issuance of regulations related to COVID-19 Prevention through Title 8 of the California Code of Regulations, Section 3205(c)(5)(D).

<u>Section 3.</u> <u>Remote Teleconference Meetings</u>. The Riverside County Workforce Development Board and any of its committees are hereby authorized and directed to take all actions necessary to carry out the intent and purpose of this Resolution including, conducting open and public meetings in accordance with Government Code section 54953(e) and other applicable provisions of the Brown Act.

<u>Section 4</u>. <u>Effective Date</u>. This Resolution shall take effect immediately upon its adoption and shall be effective until the earlier of (i) September 9, 2022, or (ii) such time the Riverside County Workforce Development Board adopts a subsequent resolution in accordance with Government Code section 54953(e)(3) to extend the time during which its legislative bodies may continue to teleconference without compliance with Section 54953(b)(3).

ADOPTED this 10th day of August 2022 by the Riverside County Workforce Development Board, by the following vote:

23 || YES:

1

2

3

4

5

6

7

8

9

10

11

12

13

14

15

16

17

18

19

20

21

22

- 24 || NO:
- 25 ABSENT:

26 ABSTAIN:

27 28

EMPLOYER SERVICES REPORT

Jason Tang Employer Services Supervisor (951) 955-9078 <u>jtang@rivco.org</u>

Full Board

EMPLOYER SERVICES REPORT

July 1, 2021 – June 30, 2022

The Employer Services team provides free services, programs, and business consultation to local employers. Services include applicant recruitment assistance, resume screening, job fair development, international trade support, tax credit information, on-the-job training reimbursement, small business development referrals, strategic partnerships, and assistance to improve business development processes.

Business Engagement & Outreach

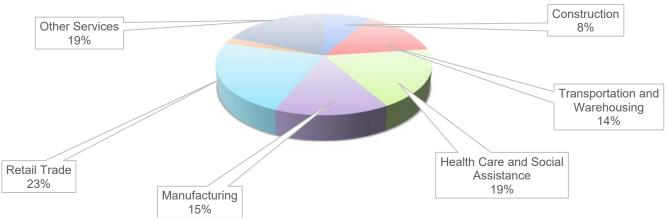
Anytime a business consultant has an in-depth conversation, one on one, with an employer where the discussion is based around the needs of the business and a thorough description of services Workforce Development can provide. For FY21/22, we connected with 888 businesses, 366 of them new, 522 of them repeat.



Recruitments

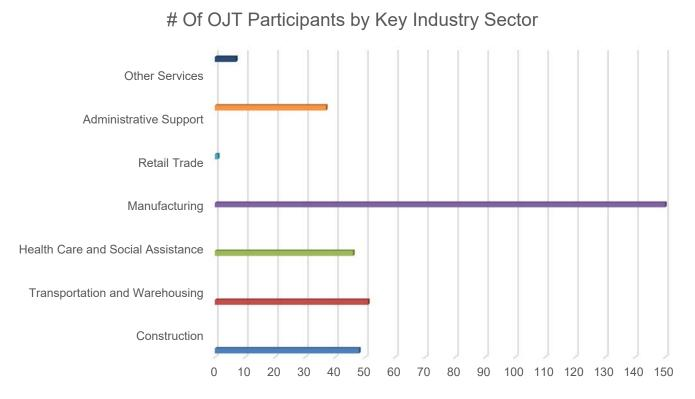
When a business contacts our office and requests assistance in recruiting for any of their job openings.





On-The-Job Training (OJT)

Federally funded hiring incentive program where the County will pay 50% of an eligible employee's wages for up to the first 480 hours of training.

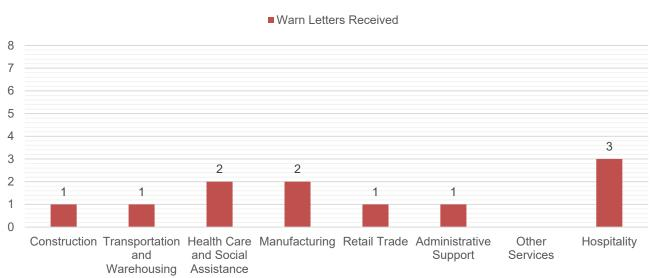


Average Training Wage: \$19.41 from 331 OJT Participants

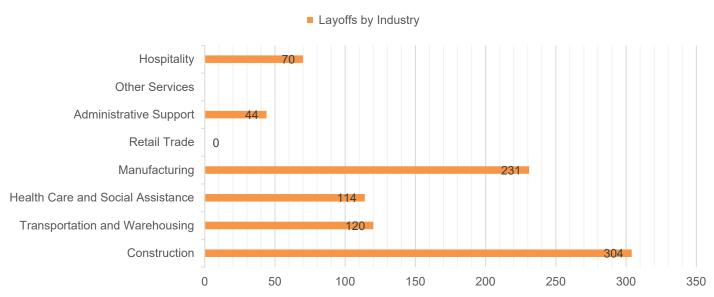
Rapid Response Activities - FY 2021/2022

The Business Solutions team has actively engaged with every employer that has submitted a WARN notice to ensure that their employees are connected to our services.

Note: Rapid Response activities are presentations conducted for businesses undergoing layoffs or closures.



Total Warn Letters Received by Demand Industry



883 Total Layoffs by Industry from WARN Notice

CAREER SERVICES REPORT

Contact: Stephanie Adams Regional Operations Manager (951) 955-3075 <u>sjadams@rivco.org</u>

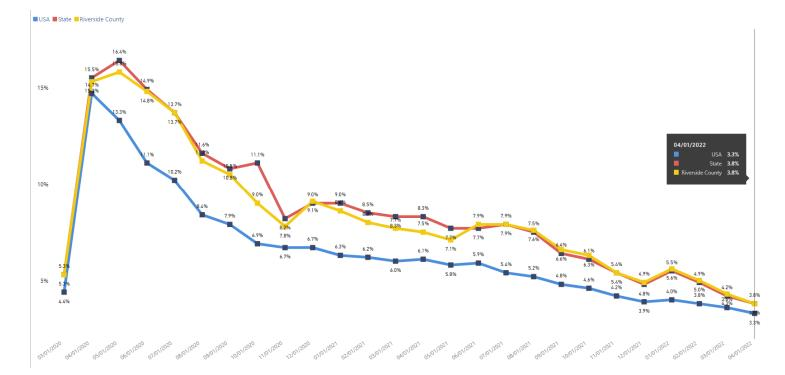
WORKFORCE DEVELOPMENT CENTER CAREER SERVICES REPORT June 2022

Riverside County Workforce Development Centers/America's Job Centers of California (WDC/AJCC) provide the community with jobseeker and workforce development services. Free services include assistance with job search, changing careers, developing new skills, or looking for appropriate educational and career paths. Vocational training assistance, information, resources, career counseling, referrals to partners, and community-based organizations are also available from Career Counselors.

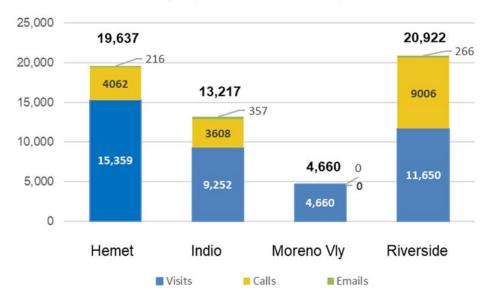
Website: <u>www.rivcoworkforce.com</u> E-mail: <u>workforcehelp@rivco.org</u>

Coronavirus (COVID-19) Pandemic Response

- The Career Resources Areas of the WDCs/AJCCs are currently open to the public.
- Customer can also access services via phone and e-mail
- Collaborating with EDD to provide appropriate referrals to file for Unemployment Insurance benefits.

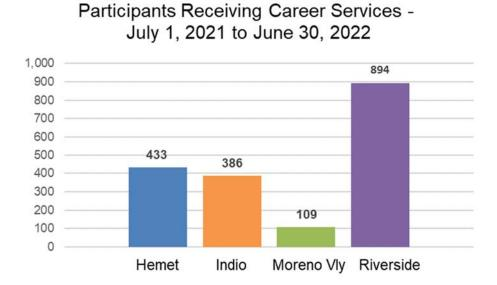


Unemployment Rates

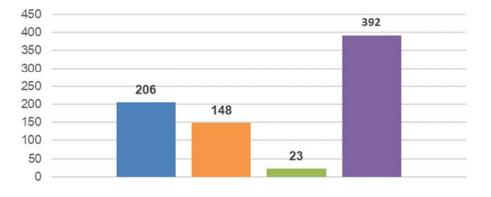


In-Person Visits, Calls & Emails -July 1, 2021 to June 30, 2022

* Total Visits include the number of job seekers that have received services via telephone, in person or by other virtual means.

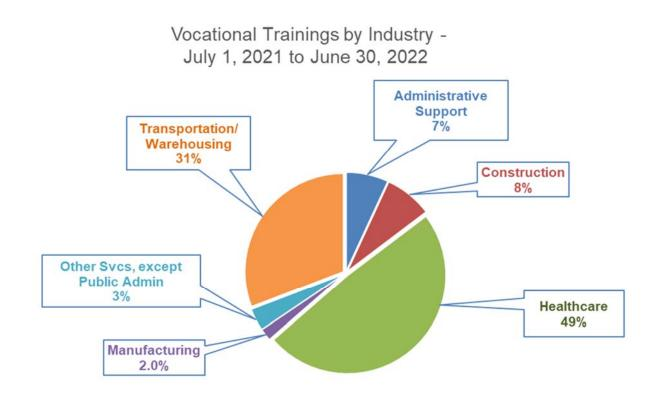


* Career Services include assessments, individual employment plan, career counseling, and workforce preparation activities (e.g. resume writing, mock interviewing, and basic workplace skills).



Participants Receiving Vocational Training -July 1, 2021 to June 30, 2022

* Vocational Training: Eligible customers select a vocational training program from the Eligible Training Provider List, which can be paid for with WIOA funds (up to \$8,000 per customer).

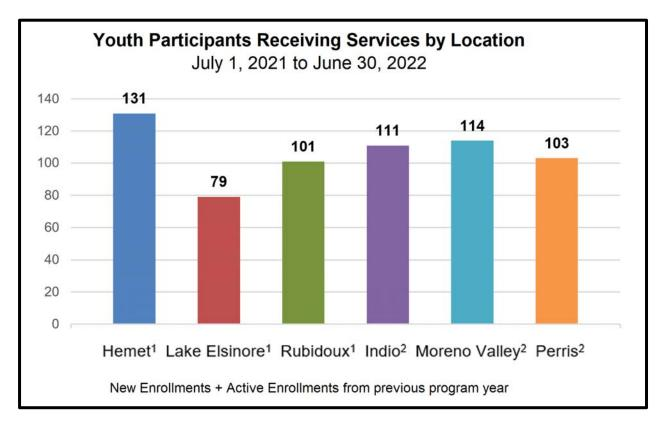


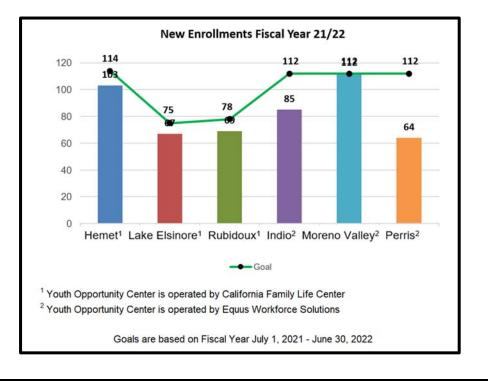
YOUTH SERVICES REPORT

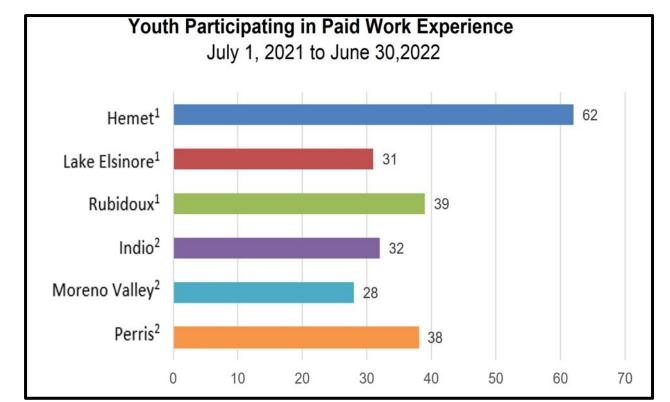
Contact: Carolina R. Garcia Youth Services Program Coordinator (951) 955-3156 <u>crgarcia@rivco.org</u>

YOUTH OPPORTUNITY CENTER ACTIVITIES June 2022

The Workforce Development Center offers specialized services to youth age 16 through 24 at six Youth Opportunity Centers (YOCs) of Riverside County. YOCs are in Hemet, Indio, Lake Elsinore, Moreno Valley, Perris, and Rubidoux, Equus and California Family Life Center are currently the contract YOC operators. Services begin with career exploration and guidance, ensure support for educational attainment and skills training, culminating with employment and/or enrollment in post-secondary education.







1 Youth Opportunity Center is operated by California Family Life Center 2 Youth Opportunity Center is operated by Equus Workforce Solutions

	DEFINITIONS
In-School Youth	An individual who is attending school; age 16 through 21 (unless an individual with a disability is attending school under State Law); with low-income; <u>and</u> one or more barriers identified by the Workforce Innovation Opportunity Act (WIOA).
Out-of-School Youth	An individual who is not attending any school; between age 16 through 24; <u>and</u> has one or more WIOA approved barriers.
Youth Barriers	The most prevalent barriers to employment experienced by youth include: Basic Literacy Skills Deficiency, Disability, English Language Learning, Foster Care, Legal Involvement, Homelessness, and Pregnancy or Parenting.

SUMMER TRAINING AND EMPLOYMENT PROGRAM (STEPS)

Workforce Development Division with the support of its youth service providers served over 100 STEPS participants in Fiscal Year 2021/2022. They will continue to provide the STEPS in Fiscal Year 2022/2023 with an additional fund allocation of \$250,000 to serve 50 youth. The program will continue to provide work readiness and work experience activities.

STEPS

Summer Training and Employment Program

Are you interested in paid work experience?

STEPS Offers:

- <u>Work Readiness Training</u> up to 40 hours of job exploration and/or work readiness training.
- Work Experience up to 160 hours of paid work experience.

Eligibility Requirements:

- 16 through 21 years of age
- Enrolled in a recognized education program (including home school and alternative high school programs)
- Have an Individual Education Plan (IEP), a 504 Plan, or a disability

For more information contact your nearest Youth Opportunity Center:

Hemet YOC 930 N. State St. Hemet, CA 92543 Ph: 951-765-0917/ TTY: 951-652-0216

Lake Elsinore YOC

400 W. Graham Ave. Lake Elsinore, CA 92530 Ph: 951-471-8415 / TTY: 951-471-8475

Moreno Valley YOC

23080 Alessandro Blvd. Ste. 232 Moreno Valley, CA 92553 Ph: 951-653-1211 / TTY: 951-653-8740 Rubidoux YOC 5656 Mission Blvd. Riverside, CA 92509 Ph: 951-683-9622 / TTY: 951-683-9631

Indio YOC

45691 Monroe St. Ste. 6 Indio,CA 92201 Ph: 760-775-2887 / TTY: 760-775-7135

Perris YOC

11 South D St. Suite 9 Perris, CA 92570 Ph: 951-657-7105 / TTY: 951-422-2183







DOR REHABILITATION

Employment, Independence & Equality

This WIOA financially assisted program or activity is an equal opportunity employer/program. Equal Opportunity Notice. Auxiliary aids and services are available upon request to individuals with disabilities. Please call 951.955.3100, 951.955.3744 TTY, CA Relay 711 or ADACoordinator@rivco.org 5 to 7 days in advance.

LEGISLATIVE INTERN PROGRAM ACTIVITIES http://www.rivcoyac.org/

During the month of June, the Youth Commission continued wrapping up their end of the year celebrations and concentrated on our Annual Report Presentation to the Board of Supervisors. The YAC Coordinators also worked on recruitment to determine the next year's Youth Advisory Council Members, dealt with redistricting decisions and began planning our Annual Youth Retreat Event for the 22-23 school year.

- CDBG Community Participation Survey The Riverside County Youth Commission has continued to distribute the CDBG Community Participation Survey via social media platforms.
- Annual Report Presentation to the Board of Supervisors The Youth Commission
 presented the 2021-2022 Annual Report to the Board of Supervisors on June 21st, 2022. The
 Annual Report is a compilation of each community services activity, event and collaboration
 the Youth Commission and each Youth Advisory Council participated in for the 2021-2022
 council year.
- Youth Advisory Council Recruitment for 2022-2023 School Year The recruitment for the new council year has been in full effect this month. The YAC Coordinators spend majority of June and July on recruitment to determine the next year's Youth Advisory Council Members and preparing for the next school year.
- Annual Youth Retreat 2022-2023 School Year The Annual Youth Retreat is the first Youth Commission Event of each school year that is intended to prepare and excite our YAC students for the new council year.
- Legislative Internship Recruitment In addition to the 2nd District new hire, the Program Coordinator has been in the recruitment process for the 3rd District Legislative Intern who recently ended her internship early.

INLAND EMPIRE REGIONAL PLANNING UNIT (IERPU) REPORT

Contact: Tammy Mathis

Assistant Regional Organizer

(951) 955-3434

TAmathis@rivco.org

Inland Empire Regional Planning Unit & Special Initiatives

July 2022

The Inland Empire Regional Planning Unit is a collaboration between Riverside and San Bernardino County Workforce Development agencies. The partnership coordinates regional activities, training, and grants to improve the Inland Empire workforce system.

Prison to Employment

Job Prep & Placement for Justice Involved Individuals

- Target Population: Formerly incarcerated and other justice-involved individuals
- •Activity: Participants receive work preparation services, job placement assistance, educational opportunities and direct employment placement to decrease recidivism.
- •Update: From June 2021 to end of grant, we served 476 participants. At the end of the grant, our goal was to serve 700 justice-involved/formerly incarcerated individuals, however we exceeded these goals to serve a total of 917. Grant Amount: \$3,210,891
- •Term: April, 2019 March, 2022.

Slingshot 3.0

Regional Plan Implementation

Regional Support for Key Sectors

•Target Population: IE Manufacturing, Logistics and Healthcare Industries

- •Activity: Support participant job placement/training in these key industries
- Update: EMT Cohort with 25 individuals in January 2022, Healthcare Apprenticeships 29 organizations contacted and 3 regional cohorts initiated for Community Healthcare Workers, convened 8 regional meetings with 14 industry leaders in Logistics/MFG, Partnered with KVCR to produce media pieces highlighing Log/Mfg.
- •Grant Amount: \$200,000
- •Grant Term: April 2020-March 2022

Financial Navigators Grant

Special Project

Financial Resources for Customers

- •Target Population: Low Income Individuals Most Impacted by the Pandemic
- •Activity: Support participant knowledge on all manner of financial resources ensuring prompt payment and prioritization of finances as well as problem solving for existing situations.
- •Update: This program is in partnership with Inland Empire United Way, and has so far provided counciling to 1,980 community members.
- •Grant Amount: \$80,000
- •Term: July 1, 2021 through March 31, 2022.

Prison to Employment - 2.0

Job Prep & Placement for Justice Involved Individuals

•Target Population: Formerly incarcerated and other justice-involved individuals

•Activity: Participants receive work preparation services, job placement assistance, educational opportunities and direct employment placement to decrease recidivism.

- •Update: Application is in progress
- •Application Due Date: August 1, 2022
- •Award Announcement: September 2022
- •Asking Amount: \$4,000,000
- Participant Goal: 1000
- •Term: January 2023 to December 2025.

Slingshot 4.0

Regional Plan Implementation

Coordination for Key Regional Sectors

- •Target Population: IE Manufacturing, Logistics and Healthcare Industries
- •Activity: Support participant job placement/training in these key industries
- Update: We are working with our MIS Administrators in both counties to construct benchmarks and measurements to track individuals in training, credential attainment, and employment in target sectors. We are also in process, with the help of both counties boards, of defining what a "good job" means in the IE.
- •Grant Amount: \$350,000
- •Grant Term: April 2021 to December 2022

State Apprenticeship Expansion, Equity and Innovation Grant

Developing New and Expanding Existing

Apprenticeships

•Inland Empire Designing Equitable Apprenticeships (IEDEA)

•Target Population: Women, veterans, justice-involved, youth, people with disabilities, communities of color and unemployed individuals who were impacted by COVID-19

- •Activity: Develop new and expand on existing apprenticeships in non-traditional occupations including IT & Cybersecurity, Health Care, Manufacturing, Public Sector, Transportation & Logistics
- •Update: We have received our award letter and are awaiting the contract from the Division of Apprenticeship Standards.
- •Grant Amount: \$1,824,000
- •Term: July 1, 2022 through June 30, 2025.

Regional Equity and Recovery Partnership

High Road Approaches to Sector Strategies and Career Pathways

- •Target Population: Women and people from underserved and underrepresented populations, and those with barriers to employment
- •Activity: Work with Community colleges to fnd trainings for Truck Driving, Machine/Equipment Maintenance, EMT/Paramedic, Construction, and Credit for Prior Learning.
- •Update: The grant was submitted on May 5, 2022 and we are awaiting award announcement.
- •Grant Amount: \$1,500,000
- •Term: December 1, 2022 through September 30, 2025.

Good Jobs Grant Regional Plan Implementation

Regional Support for Key Sectors

- •Target Population: IE Manufacturing, Logistics and Healthcare Industries
- •Activity: Support participant job placement/training in these key industries
- Update: This is a regional Grant entitled "Builders, Makers, Movers, and Healers", with money appropriated directly for job training in employment sectors with a wage trajectory above the average for residents of San Bernardino and Riverside Counties. The grant was submitted February 10, 2022 and we are awaiting award announcement.
- •Grant Amount: Requesting \$19 Million
- •Grant Term: September 2022 to December 2025



Regional Support for Key Sectors

- •Target Population: IE Manufacturing, Logistics, and Healthcare Industries
- •Activity: The same application for the Good Jobs Grant was used for HRTP, with the "Builders, Makers, Movers, and Healers" model.
- •Update: We sumbitted the application on July 1, 2022 and are awaiting announcement.
- •Grant Amount: Requesting \$9.5 Million
- •Term: TBD. Grant applications are submitted quarterly, so there is not a specific grant term listed.

AMERICA'S JOB CENTER OF CALIFORNIA (AJCC) OPERATOR REPORT

Contact: Janice Simmons AJCC Operator (951) 955-9768 jsimmons@rivco.org

AJCC Operator Activity – Board Report

July 2022

The primary role of America's Job Center of California (AJCC) Operator is to bring continuity among the AJCC partners to provide services to customers that utilize the AJCC resources throughout Riverside County. The AJCC Operator ensures the coordination of services between partnering agencies and customers. The goal is to ensure services offered are being provided to customers whether it be via job-readiness, career development, employment, and vocational training services.

Promotion of AJCC/Outreach

The AJCC Operator continues to produce and distribute the AJCC Weekly Update to Partners during this current pandemic and to those who have expressed an interest in receiving information. The Weekly Update includes upcoming recruitments and hiring events, job postings and employer/business resource seminars.

I've also provided partners with various reports citing information on how customers/students can file for unemployment and shared what services are currently being provided by the AJCC's.

Below is sample of some of the hiring events in the July 2022 Weekly Updates:

- > IHSS Virtual Job Fair July 6, 2022
- Soboba Job Fair July 6, 13, 27, 2022
- > Absolute International Security Job Fair-July 14, 2022
- Moreno Valley Job Fair -July 20, 2022
- Contract Services Group Hiring Event July 20, 2022
- > Corona Chamber of Commerce Job and Expo Career Fair-July 23, 2022
- Riverside County Meet and Greet July 27, 2022
- > Last Friday of the Month Job Fair July 29, 2022
- > The View Church Community Day Career Fair- July 30, 2022

Job Fairs/Partner Promotion

Traditional job fairs are slowing returning with certain precautions in place. Virtual or now drive thru are still in existence, but ultimately, virtual job fairs and drive thru job fairs are still being attended as they keep potential job seekers abreast with current job opportunities.

Information of these events are shared with partners, customers, and of course add in the weekly updates.

Attended a few of these business/partner outreach events listed below. Some were in person while the majority were via webinar:

- Monthly WD All Staff Meeting July 7, 2022
- OSO COP Presentation Partner Meeting Engagement July 12, 2022

<u>Career Resource Areas</u>- Remain open for computer use and customers must schedule an appointment with a Career Counselor for one-on-one services.

There are still many companies that are looking to hire during this time and an updated list of available jobs that I assist in compiling is included in the weekly update as well as posted on the <u>www.rivcoworkforce.com</u> website.

* Electronic Updates listing local Job Leads, Education, and Hiring Events are generated weekly. Please e-mail Janice Simmons at: jsimmons@rivco.org to be added to the distribution list.

Partner Meetings

Partners are agencies that signed a Memorandum of Understanding (MOU) agreeing to collaborate to provide services.

- Riverside Partner/BET Meeting July 18, 2022
- Hemet Partner/BET Meeting -July 19, 2022
- Moreno Valley Partner/BET Meeting July 25, 2022
- Indio Partner/BET Meeting-July 26, 2022

Updated MOU partners with most recent LMI reports and data:

• Partners are provided the most recent EDD Labor Market Information Monthly Report for Riverside/San Bernardino County. Stats for June 2022 was shared at a few of the partner meetings.

Special Projects

- Continue to invite employers to speak at partner meetings this year as well as partners to provide success stories of individuals. Also, to provide special training opportunities for partners and staff to participate and attend.
- Partners were invited to attend an All-Things Labor Market training in June and a training on Caljobs for the month of July. Due to the system being down, this training was postponed until further notice.

LABOR MARKET INFORMATION REPORT

Contact: Paul Aguirre Labor Market Consultant (909) 948-6657

Paul.Aguirre@edd.ca.gov

EMPLOYMENT DEVELOPMENT DEPARTMENT Labor Market Information Division 9650 E 9th St Suite A, Rancho Cucamonga, CA 91730

Contact: Paul Aguirre (916) 796-8270

RIVERSIDE-SAN BERNARDINO-ONTARIO METROPOLITAN STATISTICAL AREA (MSA) (RIVERSIDE AND SAN BERNARDINO COUNTIES) Nonfarm employment up 5,200 over the month and up 92,500 over the year

The unemployment rate in the Riverside-San Bernardino-Ontario MSA was 4.0 percent in June 2022, up from a revised 3.4 percent in May 2022, and below the year-ago estimate of 8.4 percent. This compares with an unadjusted unemployment rate of 4.0 percent for California and 3.8 percent for the nation during the same period. The unemployment rate was 4.0 percent in Riverside County and 4.0 percent in San Bernardino County.

Between May 2022 and June 2022, total nonfarm employment increased from 1,647,800 to 1,653,000, an increase of 5,200 jobs. Agricultural employment increased by 1,200 jobs over the month.

- Professional and business services (up 3,000) recorded one of the two largest payroll increases over the month. Administrative and support and waste management and remediation services (up 2,300), professional, scientific, and technical services (up 600), and management of companies and enterprises (up 100) comprised the job increase.
- Trade, transportation, and utilities (up 3,000) registered the additional largest payroll increase over the month. The payroll increase was noted in retail trade (up 2,100) and transportation, warehousing, and utilities (up 1,100), whereas wholesale trade (down 200) recorded a job loss. Within transportation, warehousing, and utilities, transportation and warehousing (up 1,100) recorded all the job gain, while utilities remained unchanged.
- Additional employment gains were noted in the following sectors: educational and health services (up 1,900), manufacturing (up 200), and mining and logging (up 100).
- Financial activities, information, and construction did not change over the month, whereas employment losses were recorded in leisure and hospitality (down 1,600), other services (down 1,200), and government (down 200).

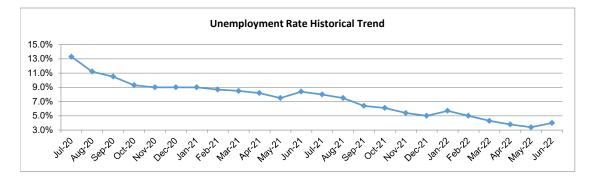
Between June 2021 and June 2022, total nonfarm employment increased by 92,500 (up 5.9 percent). Agricultural employment increased by 2,000 (up 13.2 percent).

- Trade, transportation, and utilities led the year-over increase, adding 35,000 jobs. Payroll increases were noted in transportation, warehousing, and utilities (up 25,700), retail trade (up 6,700), and wholesale trade (up 2,600).
- Leisure and hospitality advanced payrolls by 17,000 over the year. Within leisure and hospitality, accommodation and food services (up 16,000) accounted for most of the job gain. Arts, entertainment, and recreation (up 1,000) reported the remaining job gain.
- Further year-over job gains occurred in the following sectors: government (up 13,100), educational and health services (up 10,400), professional and business services (up 9,200), manufacturing (up 4,300), financial activities (up 2,200), construction (up 700), other services (up 500), and information (up 100).
- Mining and logging remained unchanged over the year.

Paul Aguirre 916-796-8270

IMMEDIATE RELEASE RIVERSIDE-SAN BERNARDINO-ONTARIO METROPOLITAN STATISTICAL AREA (MSA) (Riverside and San Bernardino Counties)

The unemployment rate in the Riverside-San Bernardino-Ontario MSA was 4.0 percent in June 2022, up from a revised 3.4 percent in May 2022, and below the year-ago estimate of 8.4 percent. This compares with an unadjusted unemployment rate of 4.0 percent for California and 3.8 percent for the nation during the same period. The unemployment rate was 4.0 percent in Riverside County, and 4.0 percent in San Bernardino County.



Industry	May-2022	Jun-2022	Change	Jun-2021	Jun-2022	Change
	Revised	Prelim			Prelim	
T						
Total, All						
Industries	1,663,800	1,670,200	6,400	 1,575,700	1,670,200	94,500
Total Farm	16,000	17,200	1,200	 15,200	17,200	2,000
Total Nonfarm	1,647,800	1,653,000	5,200	 1,560,500	1,653,000	92,500
Mining, Logging, and Construction	112,300	112,400	100	111,700	112,400	700
Mining and	,	,		,	,	
Logging	1,300	1,400	100	1,400	1,400	0
Construction	111,000	111,000	0	 110,300	111,000	700
Manufacturing	99,200	99,400	200	95,100	99,400	4,300
Trade,						
Transportation &						
Utilities	463,000	466,000	3,000	431,000	466,000	35,000
Information	10,000	10,000	0	9,900	10,000	100
Financial						
Activities	46,600	46,600	0	44,400	46,600	2,200
Professional & Business Services	172,000	175,000	3,000	165,800	175,000	9,200
Educational &						
Health Services	260,500	262,400	1,900	252,000	262,400	10,400
Leisure &						
Hospitality	181,000	179,400	(1,600)	162,400	179,400	17,000
Other Services	45,600	44,400	(1,200)	43,900	44,400	500
Government	257,600	257,400	(200)	244,300	257,400	13,100

Notes: Data not adjusted for seasonality. Data may not add due to rounding Labor force data are revised month to month Additional data are available on line at www.labormarketinfo.edd.ca.gov July 22, 2022 Employment Development Department Labor Market Information Division (916) 262-2162

Riverside San Bernardino Ontario MSA

(Riverside and San Bernardino Counties) Industry Employment & Labor Force March 2021 Benchmark

Data Not Seasonally Adjusted			lum 00	Jun 22 Percent Chan		
	Jun 21	Apr 22	May 22 Revised	Jun 22 Prelim	Month	Cnange Year
Civilian Labor Force (1)	2,107,300	2,160,000	2,153,900	2,148,200	-0.3%	1.9%
Civilian Employment	1,930,000	2,078,200		2,063,200		6.9%
Civilian Unemployment	177,300	81,800	72,800	85,100	16.9%	-52.0%
Civilian Unemployment Rate	8.4%	3.8%	3.4%	4.0%		
(CA Unemployment Rate)	8.2%	3.9%	3.5%	4.0%		
(U.S. Unemployment Rate)	6.1%	3.3%	3.4%	3.8%		
Total, All Industries (2)	1,575,700	1,659,200	1,663,800	1,670,200	0.4%	6.0%
Total Farm	15,200	14,700	16,000	17,200		13.2%
Total Nonfarm	1,560,500	1,644,500	1,647,800	1,653,000	0.3%	5.9%
Total Private Goods Producing	1,316,200 206,800	1,388,700 209,900	1,390,200 211,500	1,395,600 211,800	0.4% 0.1%	6.0% 2.4%
Mining, Logging, and Construction	111,700	209,900 112,000	112,300	112,400	0.1%	2.4 <i>%</i> 0.6%
Mining, Logging, and Construction Mining and Logging	1,400	1,400	1,300	1,400	7.7%	0.0%
Construction	110,300	110,600	1,300	111,000	0.0%	0.6%
Construction of Buildings	17,200	16,700	16,900	16,900		-1.7%
Heavy & Civil Engineering Construction	12,800	12,400	12,600	12,600	0.0%	-1.6%
Specialty Trade Contractors	80,300	81,500		81,500		1.5%
Building Foundation & Exterior Contractors	24,200	24,100	24,600	24,500	-0.4%	1.2%
Building Equipment Contractors	29,900	29,600	29,600	29,800		-0.3%
Building Finishing Contractors	17,600	17,100	17,300	17,300	0.0%	-1.7%
Manufacturing	95,100	97,900	99,200	99,400	0.2%	4.5%
Durable Goods	59,000	61,000	62,200	61,800	-0.6%	4.7%
Fabricated Metal Product Manufacturing	13,600	13,800	13,800	13,900	0.7%	2.2%
Nondurable Goods	36,100	36,900	37,000	37,600	1.6%	4.2%
Service Providing	1,353,700	1,434,600	1,436,300	1,441,200	0.3%	6.5%
Private Service Providing	1,109,400	1,178,800	1,178,700	1,183,800		6.7%
Trade, Transportation & Utilities	431,000	462,900	463,000	466,000	0.6%	8.1%
Wholesale Trade	67,000	68,600	69,800	69,600		3.9%
Merchant Wholesalers, Durable Goods	39,800	40,000	40,900	40,600	-0.7%	2.0%
Merchant Wholesalers, Nondurable Goods	23,800	24,600	24,600	24,700		3.8%
Retail Trade	174,600	181,500	179,200	181,300		3.8%
Motor Vehicle & Parts Dealer	24,200	25,400	25,300	25,300	0.0%	4.5%
Automotive Parts, Accessories & Tire Stores	7,300	7,600	7,600	7,700		5.5%
Building Material & Garden Equipment Stores	16,000	15,900	16,000	16,200	1.3%	1.3%
Food & Beverage Stores	35,500	36,600	36,500	36,800		3.7%
Health & Personal Care Stores	11,600	12,400	11,900	11,900	0.0%	2.6%
Clothing & Clothing Accessories Stores	14,500	14,900 11,200	15,000 11,200	15,200 11,400	1.3% 1.8%	4.8% 6.5%
Clothing Stores General Merchandise Stores	10,700 37,600	39,600	38,500	39,000	1.8%	0.5% 3.7%
Transportation, Warehousing & Utilities	189,400	212,800	214,000	215,100	0.5%	13.6%
Utilities	5,100	4,900	214,000 5,000	5,000	0.0%	-2.0%
Transportation & Warehousing	184,300	207,900	209,000	210,100	0.5%	14.0%
Truck Transportation	31,300	33,000	33,200	33,500	0.9%	7.0%
General Freight Trucking	23,800	25,100	25,200	25,500		7.1%
Couriers & Messengers	21,400	21,400	21,500	21,900	1.9%	2.3%
Warehousing & Storage	114,600	133,700	134,700	135,300	0.4%	18.1%
Information	9,900	9,900	10,000	10,000	0.0%	1.0%
Publishing Industries (except Internet)	1,800	1,700	1,700	1,700	0.0%	-5.6%
Telecommunications	4,600	4,300	4,300	4,300	0.0%	-6.5%
Financial Activities	44,400	47,500	46,600	46,600	0.0%	5.0%
Finance & Insurance	24,100	24,300	24,000	23,800		-1.2%
Credit Intermediation & Related Activities	12,500	12,200	12,100	12,000	-0.8%	-4.0%
Depository Credit Intermediation	8,300	7,600	7,600	7,500	-1.3%	-9.6%
Nondepository Credit Intermediation	2,500	2,500	2,400	2,400	0.0%	-4.0%
Insurance Carriers & Related	9,600	9,700	9,600	9,500		-1.0%
Insurance Carriers	2,700	2,600	2,600	2,600		-3.7%
Real Estate & Rental & Leasing	20,300	23,200	22,600	22,800	0.9%	12.3%

July 22, 2022 Employment Development Department Labor Market Information Division (916) 262-2162

Riverside San Bernardino Ontario MSA

(Riverside and San Bernardino Counties) Industry Employment & Labor Force March 2021 Benchmark

Data Not Seasonally Adjusted

	Jun 21	Apr 22	May 22	Jun 22	Percent Change	
			Revised	Prelim	Month	Year
Real Estate	14,800	16,300	16,200	16,200	0.0%	9.5%
Professional & Business Services	165,800	172,300	172,000	175,000	1.7%	5.5%
Professional, Scientific & Technical Services	44,200	48,100	47,800	48,400	1.3%	9.5%
Management of Companies & Enterprises	8,700	8,500	8,500	8,600	1.2%	-1.1%
Administrative & Support & Waste Services	112,900	115,700	115,700	118,000	2.0%	4.5%
Administrative & Support Services	108,700	111,000	110,800	113,000	2.0%	4.0%
Employment Services	53,000	53,700	54,300	54,900	1.1%	3.6%
Investigation & Security Services	16,100	16,800	16,700	16,900	1.2%	5.0%
Services to Buildings & Dwellings	22,300	22,600	22,400	22,900	2.2%	2.7%
Educational & Health Services	252,000	261,500	260,500	262,400	0.7%	4.1%
Educational Services	16,700	19,300	18,900	18,100	-4.2%	8.4%
Colleges, Universities & Professional Schools	4,900	6,600	6,300	5,700	-9.5%	16.3%
Health Care & Social Assistance	235,300	242,200	241,600	244,300	1.1%	3.8%
Ambulatory Health Care Services	80,800	83,400	83,600	84,000	0.5%	4.0%
Offices of Physicians	23,400	24,100	24,300	24,200	-0.4%	3.4%
Hospitals	42,100	42,900	42,800	43,000	0.5%	2.1%
Nursing & Residential Care Facilities	25,200	25,600	25,700	25,800	0.4%	2.4%
Leisure & Hospitality	162,400	179,400	181,000	179,400	-0.9%	10.5%
Arts, Entertainment & Recreation	16,900	19,700	19,500	17,900	-8.2%	5.9%
Accommodation & Food Services	145,500	159,700	161,500	161,500	0.0%	11.0%
Accommodation	13,400	15,000	15,300	15,100	-1.3%	12.7%
Food Services & Drinking Places	132,100	144,700	146,200	146,400	0.1%	10.8%
Restaurants	128,600	140,600	142,400	142,900	0.4%	11.1%
Full-Service Restaurants	47,100	51,100	52,100	53,000	1.7%	12.5%
Limited-Service Eating Places	81,500	89,500	90,300	89,900	-0.4%	10.3%
Other Services	43,900	45,300	45,600	44,400	-2.6%	1.1%
Repair & Maintenance	17,600	18,500	18,800	18,800	0.0%	6.8%
Personal & Laundry Services	13,300	14,700	14,900	14,500	-2.7%	9.0%
Government	244,300	255,800	257,600	257,400	-0.1%	5.4%
Federal Government	21,200	21,000	21,000	20,800	-1.0%	-1.9%
Department of Defense	6,000	6,000	6,000	6,000	0.0%	0.0%
Federal Government excluding Department of Defense	15,200	15,000	15,000	14,800	-1.3%	-2.6%
State & Local Government	223,100	234,800	236,600	236,600	0.0%	6.1%
State Government	30,800	33,000	33,100	33,000	-0.3%	7.1%
State Government Education	12,000	14,400	14,500	14,300	-1.4%	19.2%
State Government Excluding Education	18,800	18,600	18,600	18,700	0.5%	-0.5%
Local Government	192,300	201,800	203,500	203,600	0.0%	5.9%
Local Government Education	114,300	123,300	124,800	124,800	0.0%	9.2%
Local Government Excluding Education	78,000	78,500	78,700	78,800	0.1%	1.0%
County	34,000	32,600	32,500	32,200	-0.9%	-5.3%
City	14,400	15,200	15,200	15,600	2.6%	8.3%
Special Districts plus Indian Tribes	29,600	30,700	31,000	31,000	0.0%	4.7%

Notes:

(1) Civilian labor force data are by place of residence; include self-employed

individuals, unpaid family workers, household domestic workers, & workers on strike. Data may not add due to rounding. The unemployment rate is calculated using unrounded data.

(2) Industry employment is by place of work; excludes self-employed individuals, unpaid family workers, household domestic workers, & workers on strike. Data may not add due to rounding.

These data are produced by the Labor Market Information Division of the California Employment Development Department (EDD). Questions should be directed to: Paul Aguirre 916-796-8270 or Joseph Allen 760-639-3759

These data, as well as other labor market data, are available via the Internet at http://www.labormarketinfo.edd.ca.gov. If you need assistance, please call (916) 262-2162. ######

REPORT 400 C Monthly Labor Force Data for Counties June 2022 - Preliminary Data Not Seasonally Adjusted

COUNTY	RANK BY RATE	LABOR FORCE	EMPLOYMENT	UNEMPLOYMENT	RATE
STATE TOTAL		19,110,300	18,346,900	763,300	4.0%
ALAMEDA	10	822,400	798,200	24,200	2.9%
ALPINE	52	450	430	30	6.0%
AMADOR	27	14,560	14,010	550	3.8%
BUTTE	33	91,600	87,900	3,700	4.0%
CALAVERAS	15	21,920	21,250	670	3.1%
COLUSA	57	11,100	10,130	970	8.7%
CONTRA COSTA	17	549,700	532,200	17,500	3.2%
DEL NORTE	40	9,410	8,980	420	4.5%
EL DORADO	10	92,000	89,400	2,600	2.9%
FRESNO	50	451,800	425,500	26,200	5.8%
GLENN	42	12,600	12,020	590	4.6%
HUMBOLDT	23	59,500	57,500	2,000	3.4%
IMPERIAL	58	68,900	59,900	9,000	13.0%
INYO	14	8,290	8,040	250	3.0%
KERN	54	383,200	357,300	25,900	6.8%
KINGS	53	55,400	51,900	3,500	6.4%
LAKE	39	28,570	27,330	1,240	4.4%
LASSEN	21	9,010	8,720	300	3.3%
LOS ANGELES	47	4,960,500	4,703,800	256,700	5.2%
MADERA	49	62,500	59,000	3,500	5.6%
MARIN	2	129,700	126,800	2,900	2.2%
MARIPOSA	29	7,350	7,070	290	3.9%
MENDOCINO	21	37,640	36,390	1,250	3.3%
MERCED	55	115,100	107,100	8,000	7.0%
MODOC	29	3,340	3,210	130	3.9%
MONO	15	8,830	8,560	270	3.1%
MONTEREY	40	221,100	211,300	9,800	4.5%
NAPA	7	70,900	69,000	1,900	2.7%
NEVADA	10	47,830	46,460	1,370	2.9%
ORANGE	10	1,575,400	1,530,200	45,200	2.9%
PLACER	5	190,900	186,000	4,900	2.6%
PLUMAS	44	7,860	7,480	380	4.8%
RIVERSIDE	33	1,146,300	1,101,000	45,300	4.0%
SACRAMENTO	26	717,900	691,900	26,000	3.6%
SAN BENITO	37	32,700	31,300	1,400	4.2%
SAN BERNARDINO	33	1,001,900	962,200	39,700	4.0%
SAN DIEGO	17	1,568,500	1,518,800	49,700	3.2%
SAN FRANCISCO	2	566,200	553,800	12,400	2.2%
SAN JOAQUIN	45	336,100	319,500	16,700	5.0%
SAN LUIS OBISPO	5	138,000	134,500	3,600	2.6%
SAN MATEO	1	448,300	439,100	9,200	2.0%
SANTA BARBARA	9	224,400	218,000	6,300	2.8%
SANTA CLARA	2	1,038,600	1,015,600	23,100	2.2%
SANTA CRUZ	27	136,600	131,300	5,200	3.8%
SHASTA	29	73,400	70,500	2,900	3.9%
SIERRA	17	1,400	1,360	50	3.2%
SISKIYOU	43	16,620	15,840	780	4.7%
SOLANO	33	199,500	191,500	8,000	4.0%
SONOMA	7	247,500	240,900	6,600	2.7%
STANISLAUS	47	236,500	240,900	12,300	5.2%
SUTTER	50	46,300	43,600	2,700	5.8%
TEHAMA	38	25,410	24,330	1,080	4.3%
TRINITY	25	4,590	4,430	160	4.3 <i>%</i> 3.5%
TULARE	56	207,200	192,100	15,100	5.3 <i>%</i> 7.3%
TUOLUMNE	29	20,070	192,100	790	3.9%
VENTURA	17	407,600	394,600	12,900	3.9%
YOLO	23	407,800	394,600 104,500	3,700	3.2% 3.4%
YUBA	45	-			
TUDA	40	31,200	29,600	1,600	5.0%

Notes

1) Data may not add due to rounding. The unemployment rate is calculated using unrounded data.

2) Labor force data for all geographic areas now reflect the March 2021 benchmark and Census Vintage 2021 population controls at the state level.